



Stage #1

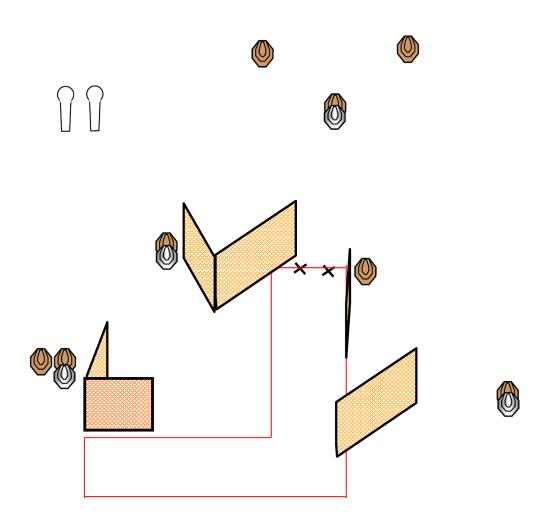
Start Position: Standing relaxed toes touching either marks, facing downrange with both hands relaxed at sides.

Gun Ready Condition: Pistol loaded and holstered

Stage Procedure: After the audible start signal engage targets with two round from within the

designated area.

Scoring: 18 rounds, 90 points / Targets: 8 Paper targets 2 PP / Scored hits: Best two per target









Stage #1

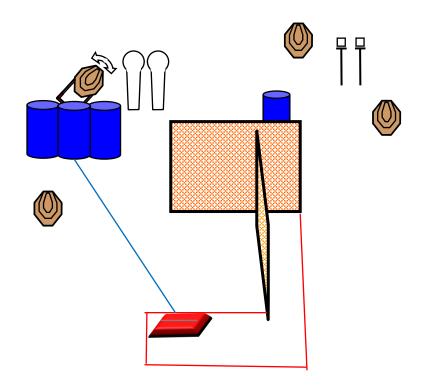
Start Position: Standing relaxed anywhere inside the shooting area, facing downrange with both hands relaxed at sides.

Gun Ready Condition: Pistol loaded and holstered.

Stage Procedure: After the audible start signal engage targets with two round from within the

designated area. T2 is activated by the clamp.

Scoring: 12 rounds, 60 points / Targets: 4 Mini Paper targets 2 Mini PP 2 Steels / Scored hits: Best









Stage #3

Start Position: Standing relaxed in area 'A', facing downrange with both wrists above respective shoulders.

Gun Ready Condition: Pistol loaded and holstered

Stage Procedure: After the audible start signal engage targets with three (3) round each with weak

hand only from within the designated area.

Scoring: 9 rounds, 45 points / Targets: 3 Paper targets / Scored hits: Best three (3) per target







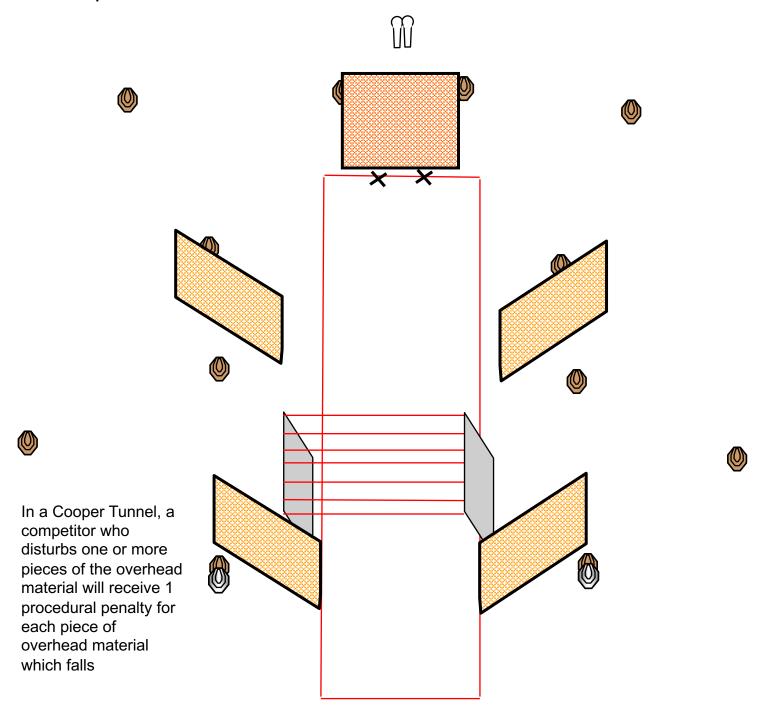


Stage #4

Start Position: Standing Toes touching marks, facing downrange with both hands relaxed by sides.

Gun Ready Condition: Pistol loaded and holstered

Stage Procedure: After the audible start signal engage targets from within the designated area. **Scoring**: 26 rounds, 130 points / **Targets**: 12 Paper targets 2 PP / **Scored hits**: Best two per target







Stage #5

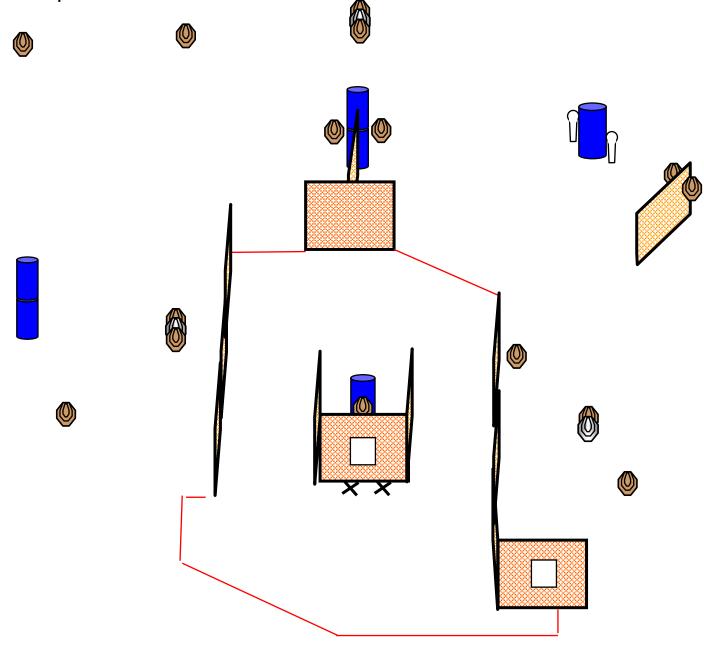
Start Position: Standing relaxed toes touching marks, facing downrange with both hands relaxed at sides.

Gun Ready Condition: Pistol loaded and holstered

Stage Procedure: After the audible start signal engage targets, from

within the designated area.

Scoring: 32 rounds, 160 points / Targets: 15 Paper targets 2 PP / Scored hits: Best two per target





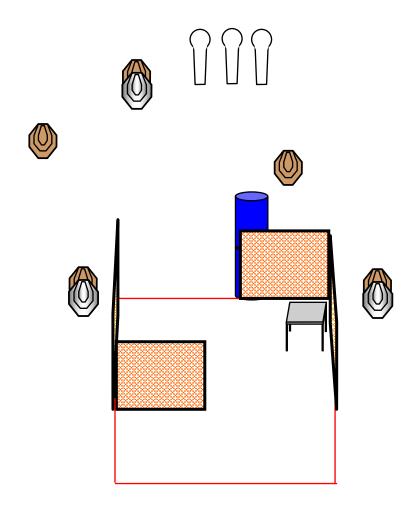


Stage #6

Start Position: Standing hands relaxed at sides anywhere inside the shooting area.

Gun Ready Condition: Pistol loaded flat on the mark of the table.

Stage Procedure: After the audible start signal engage targets from within the shooting area. **Scoring**: 13 rounds, 65 points / **Targets**: 5 Paper targets 3 PP / **Scored hits**: Best two per target









Stage #7

Start Position: Standing relaxed in area 'A', facing downrange with both hands relaxed by sides.

Gun Ready Condition: Pistol loaded and holstered.

Stage Procedure: After the audible start signal engage targets with a minimum of one round, make a

Mandatory reload and engage targets with a minimum of one round.

Scoring: 10 rounds, 50 points / Targets: 5 Paper targets / Scored hits: Best two per target

