

PUERTO RICO PRACTICAL SHOOTING ASSOC. LEVEL II IPSC MATCH – Valida Nacional




Stage #1

Start Position: Standing Heels touching marks, facing downrange with both hands relaxed by sides as demonstrated.

Handgun Ready Condition: Chamber empty, Magazine inserted.

Stage Procedure: After the audible start signal engage all targets from within the designated area with one shot, then make a mandatory reload and engage all targets with one shot form within the designated area. **Number of rounds to be scored**: 24 rounds, 120 points / **Targets**: 12 IPSC Targets **Time Start**: Audible





PUERTO RICO PRACTICAL SHOOTING ASSOC. LEVEL II IPSC MATCH – Valida Nacional

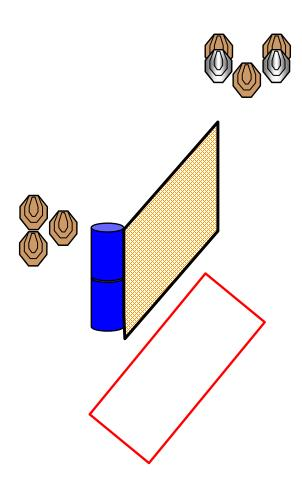


Stage #2

Start Position: Standing relaxed hands as demonstrated anywhere inside the shooting area.

Handgun Ready Condition: Handgun loaded and holstered.

Stage Procedure: After the audible start signal engage targets with three shots within the designated area. **Number of rounds to be scored**: 18 rounds, 90 points / **Targets**: 6 IPSC Targets **Time starts**: Audible





PUERTO RICO PRACTICAL SHOOTING ASSOC. LEVEL II IPSC MATCH – Valida Nacional



Stage #3

Start Position: Standing relaxed in area 'A', facing downrange with both hands relaxed by sides as demonstrated.

Handgun Ready Condition: Handgun loaded, flat on the table center of the mark as demostrated. **Stage Procedure**: With weak hand only, after the audible start signal engage targets from the shooting area.


Number of rounds to be scored: 8 rounds, 40 points / Targets: 4 IPSC Targets Time Start: Audible













PUERTO RICO PRACTICAL SHOOTING ASSOC. LEVEL II IPSC MATCH – Valida Nacional



Stage #4

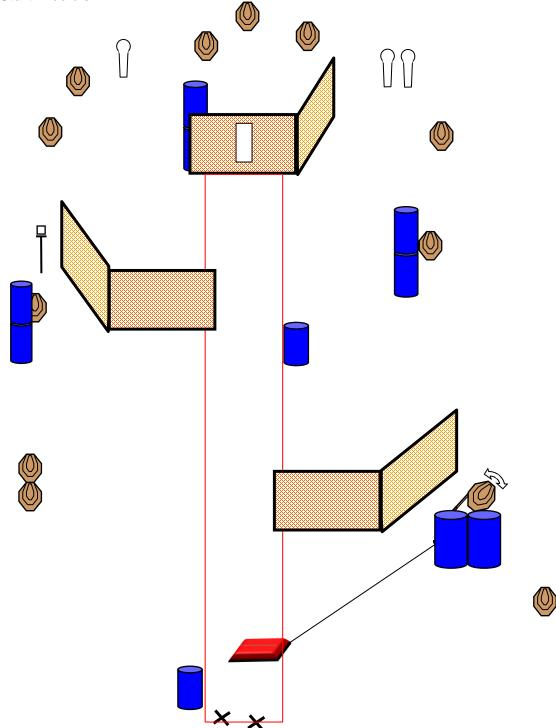
Start Position: Standing heels touching marks, facing downrange with both hands relaxed by sides as demonstrated.

Handgun Ready Condition: Handgun loaded and holstered

Stage Procedure: After the audible start signal engage targets from within the designated area.

Number of rounds to be scored: 28 rounds, 140 points / Targets: 12 IPSC Targets 3 IPSC Popper 1

IPSC Plate Time Start: Audible





PUERTO RICO PRACTICAL SHOOTING ASSOC. LEVEL II IPSC MATCH – Valida Nacional



Stage #5

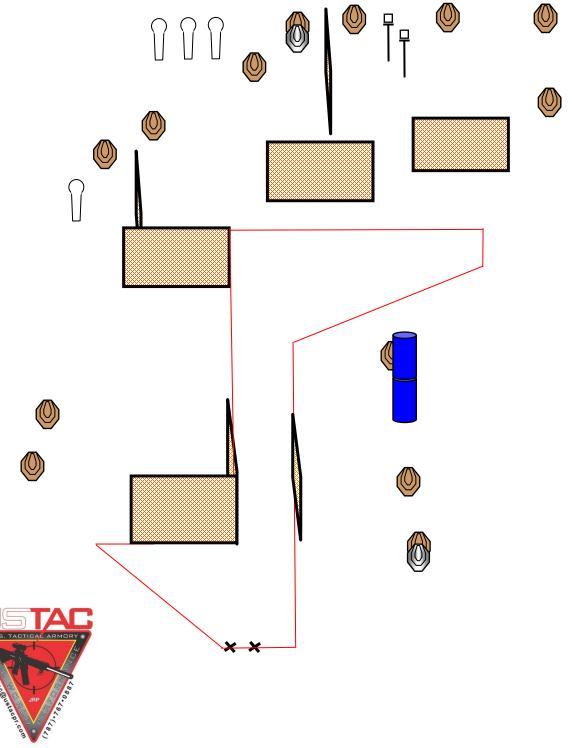
Start Position: Standing Heels touching marks, facing downrange with both hands relaxed by sides.

Gun Ready Condition: Handgun loaded and holstered

Stage Procedure: After the audible start signal engage targets from within the designated area.

Number of rounds to be scored: 32 rounds, 160 points / Targets: 13 IPSC Targets 4 IPSC Popper 2

IPSC Plates Time starts: Audible.

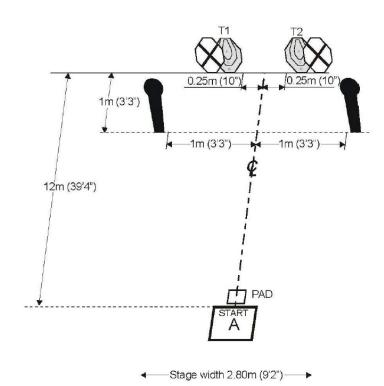




PUERTO RICO PRACTICAL SHOOTING ASSOC. LEVEL II IPSC MATCH - Valida Nacional



IPSC Classifier Stage: CLC-35



Type of Course: Short Course

Targets (type & number): 2 IPSC Targets, 2 IPSC Popper, 2 No Shoots

No. of rounds to be scored: Maximum points:

Start position:

Standing relaxed in area 'A', facing downrange with both hands

relaxed by sides.

All magazines will be placed on a pad on the ground in front of the

competitor.

Handgun ready condition:

Procedure:

Unloaded handgun placed on the pad, muzzle pointing downrange. After the audible start signal engage targets from within the

designated area 'A'.